Various mobile cabinet sizes provide a workshop on wheels.

- Includes easy-to-assemble tubular handle, rubber end caps, and fastening hardware.
- Cabinet built with polyolefin (2) fixed and (2) swivel with brake, 6" dia. x 2" w casters (2,800 *lb. capacity*) that do not mar floors
- Drawer units feature single drawer access
- Drawer layout kits include black polyester mesh insert. Layout Kit part numbers can be found on the product illustrations on the right side of the drawers. To determine the compartment configuration see lyonworkspace.com/cat/ modular-cabinets/modular-drawer-layout-kits.
- Choose layout kit installation: Enter i for INSTALLED KIT Enter 0 for EMPTY DRAWERS
- Use the chart below to identify "Usable Height" dimensions for the specific drawer numbers.

PRE-ENGINEERED MOBILE CABINETS

04	0P	
04	0B	
06	0B	
06	0B	
08	0B	
	\geq (P

H - Red Baron

Next specify the housing and drawer colors from the 49 cabinet/drawerdoor color combinations below by adding a prefix to the part number.

Cat. No.*

NFNHT3030NN00

NFNHT3630NN00

NFNHT4530NN00

Enter the LETTER designation for the HOUSING color

Enter the LETTER designation for the DRAWER color

A - Ash		B - Wedgewood Blue	edgewood Blue			
.I - Hunter	Gree	en 🔴 K - Vulcan Blac	k	P - Putty		

	Drawer Number	04	05	06	07	08	09	10	11	12	13	14	15	16	17	18
	Usable Height	2-1/4"	3"	3-7/8"	4-5/8"	5-3/8"	6-1/4"	7"	7-3/4"	8-1/2"	9-3/8"	10-1/8"	10-7/8"	11-3/4"	12-1/2"	13-1/4"
Drawer Size		1-7	/8"	3		4-3	/8"					6-1/4"				

Hardwood Tops

- Kiln-dried hard maple, birch or beech grade selects and better
- 1-3/4" thick, 28" deep with 3/16" rounded edges
- Flush to housing sides
- Finished with a two-coat moisture resistant sealer
- Field or factory installed, add an I for Installed or a K for Kitted to the suffix of the part number

Steel Retainer Top with Vinyl Mat

- Retains small parts from rolling off top of mobile cabinets
- Heavy-gauge steel top 28-1/4"d, with 3/4" raised edges
- on all four sides. Flush with all edges of cabinet
- Includes black duraflex vinyl mat
- Ships pre-assembled when ordered with cabinet
- Field or factory installed, add an I for Installed or a K for Kitted to the suffix of the part number
- Specify color (add the two (2) letter digit as a prefix from below)

AA - Ash BB - Wedgewood Blue DD - Dove Gray

Cat. No.*	Housing	Top Size		
NRT3030NN00_	Standard	30"w		
NRT3630NN00_	Medium	36-3/8"w		
NRT4530NN00_	Extra	44-3/8"w		

Housing

Standard

Medium

Extra

Top Size

30"w

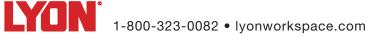
36-3/8"w

44-3/8"w

Black Polyester Mesh Liner

Cat. No.*	Drawer	Width			
NFNML3030NN00K	Standard	25-3/8"			
NFNML3630NN00K	Medium	31-3/4"			
NFNML4530NN00K	Extra	39-3/4"			

HH - Red Baron 🔵 JJ - Hunter Green 🛑 KK - Vulcan Black 🥟 PP - Putty



Options

PRE-ENGINEERED MOBILE CABINETS

Standard (30" Wide)



4 drawers with 21 compartments overall height = 35-1/2" \$3130301009



6 drawers with 75 compartments overall height = 38-5/8" \$3530301019



5 drawers with 92 compartments overall height = 38-5/8"



8 drawers with 24 compartments overall height = 42-9/16" \$4030301020

Medium (36-3/8" Wide)



6 drawers with 108 compartments overall height = 38-5/8" \$3536301021



5 drawers with 104 compartments overall height = 38-5/8" \$3536301022



5 drawers with 84 compartments overall height = 42-9/16" \$4036301021

Extra (44-3/8" Wide)





Side-by-side cabinets provide a workshop on wheels.

- Includes easy-to-assemble tubular handle. rubber end caps, and fastening hardware.
- Cabinet built with polyolefin (2) fixed and (2) swivel with brake, 6" dia. x 2" w casters (2,800 lb. capacity) that do not mar floors
- Drawer units feature single drawer access
- Cabinet and door locks are keyed-alike
- Drawer layout kits include black polyester mesh insert. Layout Kit part numbers can be found on the product illustrations on the right side of the drawers. To determine the compartment configuration see lyonworkspace.com/ cat/modular-cabinets/modular-drawer-layout-kits.
- Choose layout kit installation: Enter i for INSTALLED KIT Enter 0 for EMPTY DRAWERS
- Use the chart below to identify "Usable Height" dimensions for the specific drawer numbers.

PRE-ENGINEERED MOBILE WORKSTATIONS



Next specify the housing and drawer colors from the 49 cabinet/drawerdoor color combinations below by adding a prefix to the part number.

Cat. No.*

NFNHT4530NN00

NFNHT6030NN00

Cat. No.*

NRT4530NN00

NRT6030NN00

Housing

2 Slender - 45-5/8"w

2 Standard - 60"w

Housina

2 Slender - 45-5/8"w

2 Standard - 60"w

Enter the LETTER designation for the HOUSING color

Enter the LETTER designation for the DRAWER color



Drawer Number	04	05	06	07	08	09	10	11	12	13	14	15	16	17	18
Usable Height	2-1/4"	3"	3-7/8"	4-5/8"	5-3/8"	6-1/4"	7"	7-3/4"	8-1/2"	9-3/8"	10-1/8"	10-7/8"	11-3/4"	12-1/2"	13-1/4"
Drawer Size	1-7	/8"	3	"	4-3	/8"					6-1/4"				



Hardwood Tops

- Kiln-dried hard maple, birch or beech grade selects and better
- 1-3/4" thick, 28" deep with 3/16" rounded edges
- Flush to housing sides
- Finished with a two-coat moisture resistant sealer
- Field or factory installed, add an I for Installed or a K
 - for Kitted to the suffix of the part number

Steel Retainer Top with Vinyl Mat

- Retains small parts from rolling off top of mobile cabinets
- Heavy-gauge steel top 28-1/4"d, with 3/4" raised edges
- on all four sides. Flush with all edges of cabinet
- Includes black duraflex vinyl mat
- Ships pre-assembled when ordered with cabinet
- Field or factory installed, add an I for Installed or a K for Kitted to the suffix of the part number
- Specify color (add the two (2) letter digit as a prefix from below)

BB - Wedgewood Blue DD - Dove Gray HH - Red Baron AA - Ash JJ - Hunter Green KK - Vulcan Black PP - Putty Width Cat. No.* Drawer Black Polyester Mesh Liner NFNML2230NN00K Slender 18-3/16' •1/8"t x 25-3/8"d NFNML3030NN00K Standard 25-3/8"



PRE-ENGINEERED MOBILE WORKSTATIONS

Bench (39-3/4" High)



6 drawers with 108 compartments base shelf and adjustable shelf behind lockable swing door

S352230W1001 - 45-5/8"w S353030W2001 - 60"w



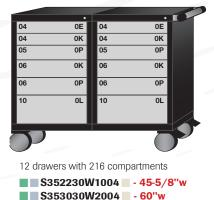
5 drawers with 104 compartments base shelf and adjustable shelf behind lockable swing door

S352230W1002 - 45-5/8"w S353030W2002 - 60"w



4 drawers with 21 compartments base shelf and adjustable shelf behind lockable swing door

S352230W1003 - 45-5/8"w S353030W2003 - 60"w





10 drawers with 208 compartments **S352230W1005** • **45-5/8''w S353030W2005** • **60''w**



8 drawers with 42 compartments **S352230W1006** • **45-5/8''w S353030W2006** • **60''w**

Mid-Range (43-3/4" High)

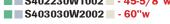


6 drawers with 58 compartments base shelf and adjustable shelf behind lockable swing door





5 drawers with 60 compartments base shelf and adjustable shelf behind lockable swing door \$402230W1002 - 45-5/8"w





4 drawers with 96 compartments 2 base shelves and 2 adjustable shelves behind 2 lockable swing doors



