COMPARTMENT SIZE	4	5	6	7	8	9	10	11	12	13	14	15	16	17	18	23
DIMENSION (CLEAR)	2 <del>11</del> 11	3 ½"	4 ½"	5 ½"	5 <sup>7</sup> / <sub>8</sub> "	6 ½"	7 ½"	8 ½"	9 <u>1</u> "	9 <del>7</del> 8"	10 ½"	11 ½"	12 ½"	$13\frac{1}{16}$ "	13 <sup>7</sup> / <sub>8</sub> "	17 <sup>7</sup> / <sub>8</sub> "

## PART NUMBER OPTIONS;

**S35603010020L** = SINGLE DRAWER ACCESS / NO LAYOUTS

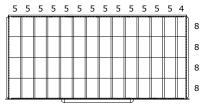
**S3560301002IL** = SINGLE DRAWER ACCESS / LAYOUTS FACTORY INSTALLED

M35603010020L = MULTIPLE DRAWER ACCESS / NO LAYOUTS

M3560301002IL = MULTIPLE DRAWER ACCESS / LAYOUTS FACTORY INSTALLED

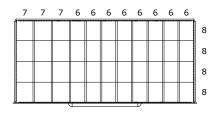
N35603010020N = NO LOCKING SYSTEM / NO LAYOUTS

N3560301002IN = NO LOCKING SYSTEM / LAYOUTS FACTORY INSTALLED



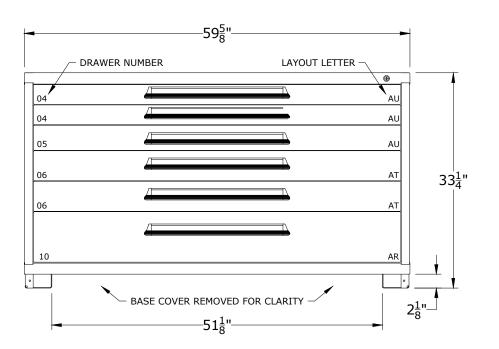


56 COMPARTMENTS



DRAWER LAYOUT "AT"

44 COMPARTMENTS



10 10 10 10 10 10 9 8 8 8 8 8 8

DRAWER LAYOUT "AR"

28 COMPARTMENTS



P.O. Box 671 AURORA, IL 60507-0671 PHONE: 800-323-0082 www.lyonworkspace.com

DWV

NOTICE: THIS DOCUMENT IS CONFIDENTIAL AND PROPRIETARY, NO PART OF THIS DOCUMENT MAY BE DISCLOSED TO A THIRD PARTY WITHOUT THE PRIOR WRITTEN CONSENT OF LYON LLC

DATE DRAWN BY 07/06/17 JR

DESCRIPTION

PRE-ENGINEERED CABINET BENCH - DOUBLE (6) DRAWERS

(284) COMPARTMENTS

l .		
SHEET	DRAWING NUMBER	REV
	3560301002	1

CABINET DEPTH @ 28-1/4" w/ FULL EXTENSION, 450Lb. CAPACITY DRAWERS EACH @ 54-11/16"W x 25-1/8"D USABLE

## \*OTHER LOCK OPTIONS AVAILABLE, CONTACT FOR DETAILS

DRAWER NUMBER	04	05	06	07	08	09	10	11	12	13	14	15	16	17	18
USABLE HEIGHT	2 ½"	3"	3 7/8 "	4 5"	5 <sup>3</sup> / <sub>8</sub> "	6 ½"	7"	7 <del>3</del> "	8 ½"	9 3"	10 ½"	10 <sup>7</sup> / <sub>8</sub> "	11 <sup>3</sup> / <sub>4</sub> "	12 ½"	13 ½"