COMPARTMENT SIZE	3	4	5	6	7	8	9	10	11	12	13	14	15	16	17	18	25
DIMENSION (CLEAR)	1 ⁷ / ₈ "	2 11 "	3 ½"	4 ½"	5 ½"	5 ½"	6 ½"	7 ½"	8 ½"	9 <u>1</u> "	9 7 "	10 ½"	11 ½"	12 ½"	13 ½"	13 ⁷ / ₈ "	19 ½ "

PART NUMBER OPTIONS;

S35453010020L = SINGLE DRAWER ACCESS / NO LAYOUTS

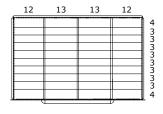
S3545301002IL = SINGLE DRAWER ACCESS / LAYOUTS FACTORY INSTALLED

M35453010020L = MULTIPLE DRAWER ACCESS / NO LAYOUTS

M3545301002IL = MULTIPLE DRAWER ACCESS / LAYOUTS FACTORY INSTALLED


N35453010020N = NO LOCKING SYSTEM / NO LAYOUTS

N3545301002IN = NO LOCKING SYSTEM / LAYOUTS FACTORY INSTALLED



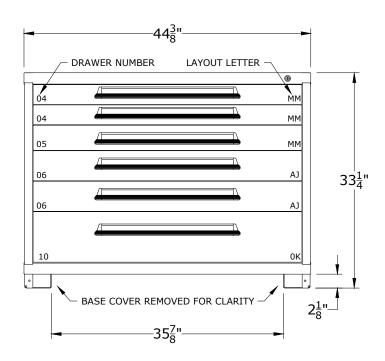
DRAWER LAYOUT "MM"

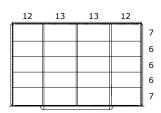
40 COMPARTMENTS



DRAWER LAYOUT "AJ"

32 COMPARTMENTS





DRAWER LAYOUT "0K"

20 COMPARTMENTS



P.O. Box 671 AURORA, IL 60507-0671 PHONE: 800-323-0082 www.lyonworkspace.com

NOTICE: THIS DOCUMENT IS CONFIDENTIAL AND PROPRIETARY. NO PART OF THIS DOCUMENT MAY BE DISCLOSED TO A THIRD PARTY WITHOUT THE PRIOR WRITTEN CONSENT OF LYON LLC

DATE DRAWN BY CONTROL OF LYON

DECCRIPT

JR DWV

DESCRIPTION

PRE-ENGINEERED CABINET BENCH - EXTRA

(6) DRAWERS (204) COMPARTMENTS

CABINET DEPTH @ 28-1/4" w/ FULL EXTENSION, 450Lb. CAPACITY DRAWERS EACH @ 39-1/2"W x 25-1/8"D USABLE

*OTHER LOCK OPTIONS AVAILABLE, CONTACT FOR DETAILS

DRAWER NUMBER	04	05	06	07	08	09	10	11	12	13	14	15	16	17	18
USABLE HEIGHT	2 ½"	3"	3 7/8 "	4 5"	5 ³ / ₈ "	6 ½"	7"	7 3 "	8 ½"	9 3"	10 ½"	10 ⁷ / ₈ "	11 ³ / ₄ "	12 ½"	13 ½"