COMPARTMENT SIZE	3	4	5	6	7	8	9	10	11	12	13	14	15	16	17	18	25
DIMENSION (CLEAR)	1 <sup>7</sup> / <sub>8</sub> "	2 <del>11</del> 16"	3 ½"	4 ½"	5 ½"	5 <sup>7</sup> / <sub>8</sub> "	6 <u>11</u> "	7 ½"	8 ½"	9 <u>1</u> "	9 <del>7</del> "	10 ½"	11 ½"	12 ½"	$13\frac{1}{16}$ "	13 <sup>7</sup> / <sub>8</sub> "	19 ½ "

## PART NUMBER OPTIONS;

**S494530000B0L** = SINGLE DRAWER ACCESS / NO LAYOUTS

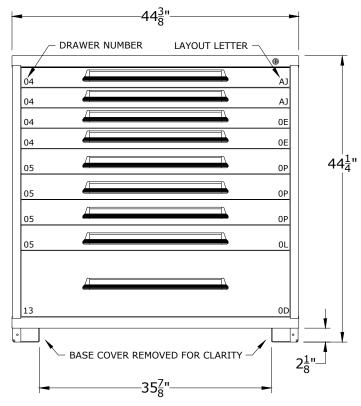
**S494530000BIL** = SINGLE DRAWER ACCESS / LAYOUTS FACTORY INSTALLED

M494530000BOL = MULTIPLE DRAWER ACCESS / NO LAYOUTS

M494530000BIL = MULTIPLE DRAWER ACCESS / LAYOUTS FACTORY INSTALLED

N494530000BON = NO LOCKING SYSTEM / NO LAYOUTS

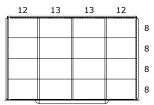
N494530000BIN = NO LOCKING SYSTEM / LAYOUTS FACTORY INSTALLED



CABINET DEPTH @ 28-1/4" w/
FULL EXTENSION, 450Lb. CAPACITY DRAWERS
EACH @ 39-1/2"W x 25-1/8"D USABLE

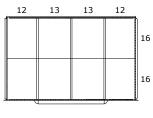
12		13	13	12	_
					6
					5
					5
					5
					5
					6
	-			7	

DRAWER LAYOUT "0E"
24 COMPARTMENTS



DRAWER LAYOUT "0P"

16 COMPARTMENTS



DRAWER LAYOUT "0D"

8 COMPARTMENTS

12	13	13	12	
				4
				4
				4
				4
				4
				4
				4
				4

DRAWER LAYOUT "AJ"

32 COMPARTMENTS

	17	16	17	
				8
				8
				8
				8
7	- T			_

DRAWER LAYOUT "0L"

12 COMPARTMENTS



P.O. Box 671 AURORA, IL 60507-0671 PHONE: 800-323-0082

NOTICE: THIS DOCUMENT IS CONFIDENTIAL AND PROPRIETARY. NO PART OF THIS DOCUMENT MAY BE DISCLOSED TO A THIRD PARTY WITHOUT THE PRIOR WRITTEN CONSENT OF LYON LIC

DATE	DRAWN BY	CHECKED B
07/10/17	JR	DWV

DESCRIPTION

## PRE-ENGINEERED CABINET COUNTER - EXTRA (9) DRAWERS

(180) COMPARTMENTS

спест	DRAWING NUMBER	DEV
SHEET	DRAWING NUMBER	KLV
	494530000B	1

## \*OTHER LOCK OPTIONS AVAILABLE, CONTACT FOR DETAILS

DRAWER NUMBER	04	05	06	07	08	09	10	11	12	13	14	15	16	17	18
USABLE HEIGHT	2 ½"	3"	3 7/8 "	4 ½"	5 <sup>3</sup> / <sub>8</sub> "	6 ½"	7"	7 <del>3</del> "	8 ½"	9 <sup>3</sup> "	10 ½"	10 <sup>7</sup> / <sub>8</sub> "	$11\frac{3}{4}$ "	12 ½"	13 ½"