PART NUMBER OPTIONS;

COMPARTMENT SIZE	4	5	6	7	8	9	10	11	12	13	14	15	16	17	18	25
DIMENSION (CLEAR)	2 ½"	3 ½"	4 ½"	5 ½"	5 ⁷ / ₈ "	6 ½"	7 ½"	8 ½"	9 <u>1</u> "	9 7/8"	10 11/16"	11 ½"	12 ½"	13 ½"	13 ⁷ / ₈ "	19 ½"

S68453010150L = SINGLE DRAWER ACCESS / NO LAYOUTS

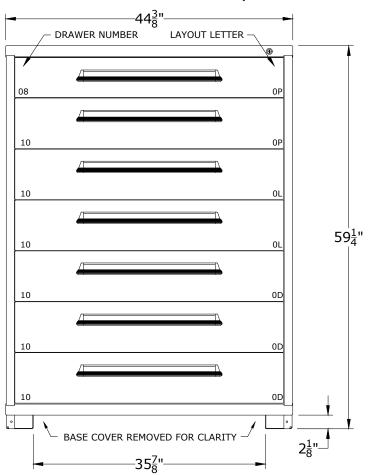
S6845301015IL = SINGLE DRAWER ACCESS / LAYOUTS FACTORY INSTALLED

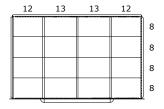
M68453010150L = MULTIPLE DRAWER ACCESS / NO LAYOUTS

M6845301015IL = MULTIPLE DRAWER ACCESS / LAYOUTS FACTORY INSTALLED

N68453010150N = NO LOCKING SYSTEM / NO LAYOUTS

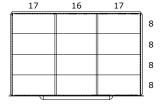
N6845301015IN = NO LOCKING SYSTEM / LAYOUTS FACTORY INSTALLED





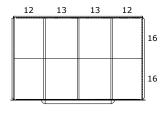
DRAWER LAYOUT "0P"

16 COMPARTMENTS



DRAWER LAYOUT "0L"

12 COMPARTMENTS



DRAWER LAYOUT "0D"

8 COMPARTMENTS



P.O. Box 671 AURORA, IL 60507-0671 PHONE: 800-323-0082 www.lyonworkspace.com

NOTICE: THIS DOCUMENT IS CONFIDENTIAL AND PROPRIETARY. NO PART OF THIS DOCUMENT MAY BE DISCLOSED TO A THIRD PARTY WITHOUT THE PRIOR WRITTEN CONSENT OF LYON LLC

DATE DRAWN BY CHECKED B
07-13-17 JR DWV

DESCRIPTION

PRE-ENGINEERED CABINET EYE LEVEL - EXTRA

(7) DRAWERS
(80) COMPARTMEN

(80) COMPARTMENTS

SHEET	DRAWING NUMBER	REV		
	6845301015	1		

CABINET DEPTH @ 28-1/4" w/ FULL EXTENSION, 450Lb. CAPACITY DRAWERS EACH @ 39-1/2"W x 25-1/8"D USABLE

*OTHER LOCK OPTIONS AVAILABLE, CONTACT FOR DETAILS

DRAWER NUMBER	04	05	06	07	08	09	10	11	12	13	14	15	16	17	18
USABLE HEIGHT	2 ½"	3"	3 7/8 "	4 5"	5 ³ / ₈ "	6 ½"	7"	7 ³ / ₄ "	8 ½"	9 <u>3</u> "	10 ½"	10 ⁷ / ₈ "	$11\frac{3}{4}$ "	12 ½"	13 ½"