PART NUMBER OPTIONS;

COMPARTMENT SIZE	4	5	6	7	8	9	10	11	12	13	14	15	16	17	18	25
DIMENSION (CLEAR)	2 11 "	3 ½"	4 ½"	5 ½"	5 ⁷ / ₈ "	6 ½"	7 ½"	8 ½"	9 ½"	9 7 "	10 11/16"	11 ½"	12 ½"	13 ½"	13 ⁷ / ₈ "	19 ½"

S68453010190L = SINGLE DRAWER ACCESS / NO LAYOUTS

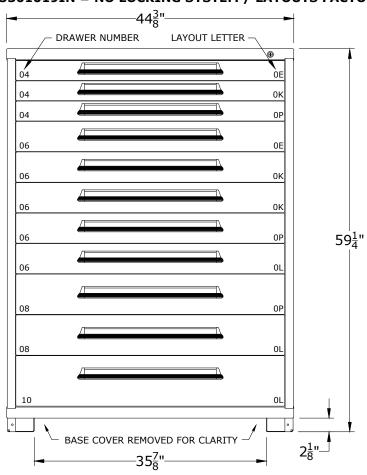
S6845301019IL = SINGLE DRAWER ACCESS / LAYOUTS FACTORY INSTALLED

M68453010190L = MULTIPLE DRAWER ACCESS / NO LAYOUTS

M6845301019IL = MULTIPLE DRAWER ACCESS / LAYOUTS FACTORY INSTALLED

N68453010190N = NO LOCKING SYSTEM / NO LAYOUTS

N6845301019IN = NO LOCKING SYSTEM / LAYOUTS FACTORY INSTALLED

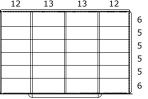


CABINET DEPTH @ 28-1/4" w/ FULL EXTENSION, 450Lb. CAPACITY DRAWERS

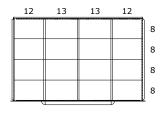
EACH @ 39-1/2"W x 25-1/8"D USABLE

*OTHER LOCK OPTIONS AVAILABLE, CONTACT FOR DETAILS

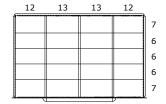
DRAWER NUMBER	04	05	06	07	08	09	10	11	12	13	14	15	16	17	18
USABLE HEIGHT	2 ½"	3"	3 7/8 "	4 ½"	5 3 "	6 ½"	7"	7 3 "	8 ½"	9 <u>3</u> "	10 ½"	10 7/8"	11 ³ / ₄ "	12 ½"	13 ½"





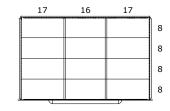


DRAWER LAYOUT "0P" 16 COMPARTMENTS



DRAWER LAYOUT "0K"

20 COMPARTMENTS



DRAWER LAYOUT "0L" 12 COMPARTMENTS



P.O. Box 671 AURORA, IL 60507-0671 PHONE: 800-323-0082

NOTICE: THIS DOCUMENT IS CONFIDENTIAL AND PROPRIETARY. NO PART OF THIS DOCUMENT MAY BE DISCLOSED TO A THIRD PARTY WITHOUT

THE PRIOR WRITTEN CONSENT OF ETON ELC							
DATE	DRAWN BY	CHECKED BY					
07-13-17	JR	DWV					

DESCRIPTION

PRE-ENGINEERED CABINET EYE LEVEL - EXTRA

> (11) DRAWERS (192) COMPARTMENTS

l .		
SHEET	DRAWING NUMBER	REV
	6845301019	1