COMPARTMENT SIZE	3	4	5	6	7	8	9	10	11	12	13	14	15	16	17	18	20
DIMENSION (CLEAR)	1 7 "	2 <del>11</del> 11	3 ½"	4 ½"	5 ½"	5 ½"	6 ½"	7 ½"	8 ½"	9 <u>1</u> "	9 <del>7</del> "	10 ½"	11 ½"	12 ½"	13 ½"	13 <sup>7</sup> / <sub>8</sub> "	15 ½ "

## PART NUMBER OPTIONS;

**S353630000B0L** = SINGLE DRAWER ACCESS / NO LAYOUTS

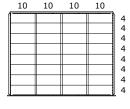
**S353630000BIL** = SINGLE DRAWER ACCESS / LAYOUTS FACTORY INSTALLED

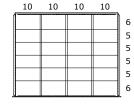
M353630000BOL = MULTIPLE DRAWER ACCESS / NO LAYOUTS

M353630000BIL = MULTIPLE DRAWER ACCESS / LAYOUTS FACTORY INSTALLED

N353630000BON = NO LOCKING SYSTEM / NO LAYOUTS

N353630000BIN = NO LOCKING SYSTEM / LAYOUTS FACTORY INSTALLED



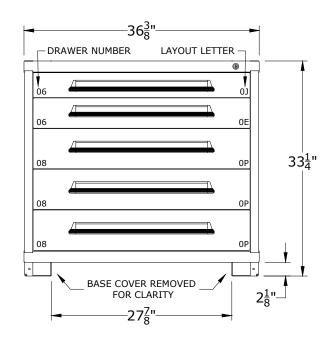


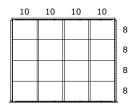
DRAWER LAYOUT "0J"

32 COMPARTMENTS

DRAWER LAYOUT "0E"

24 COMPARTMENTS





DRAWER LAYOUT "0P"

16 COMPARTMENTS

LYON

P.O. Box 671 AURORA, IL 60507-0671 PHONE: 800-323-0082 www.lyonworkspace.com

DWV

NOTICE: THIS DOCUMENT IS CONFIDENTIAL AND PROPRIETARY, NO PART OF THIS DOCUMENT MAY BE DISCLOSED TO A THIRD PARTY WITHOUT THE PRIOR WRITTEN CONSENT OF LYON LLC

DATE DRAWN BY 07/05/17 JR

DESCRIPTION

PRE-ENGINEERED CABINET
BENCH - MEDIUM

(5) DRAWERS
(104) COMPARTMENTS

SHEET	DRAWING NUMBER	REV
	353630000B	1

CABINET DEPTH @ 28-1/4" w/ FULL EXTENSION, 450Lb. CAPACITY DRAWERS EACH @ 31-1/2"W x 25-1/8"D USABLE

## \*OTHER LOCK OPTIONS AVAILABLE, CONTACT FOR DETAILS

DRAWER NUMBER	04	05	06	07	08	09	10	11	12	13	14	15	16	17	18
USABLE HEIGHT	2 ½"	3"	3 7/8 "	4 ½"	5 <del>3</del> "	6 ½"	7"	7 <del>3</del> "	8 ½"	9 <u>3</u> "	10 ½"	10 7 8"	11 <sup>3</sup> / <sub>4</sub> "	12 ½"	13 ½"