COMPARTMENT SIZE	3	4	5	6	7	8	9	10	11	12	13	14	15	16	17	18	20
DIMENSION (CLEAR)	1 ½"	2 11 16"	3 ½"	4 ½"	5 ½"	5 7 8"	6 <u>11</u> "	7 ½"	8 ½"	9 <u>1</u> "	9 7 8"	10 ½"	11 ½"	12 ½"	13 ½"	13 ⁷ / ₈ "	15 ½ "

PART NUMBER OPTIONS;

S683630000F0L = SINGLE DRAWER ACCESS / NO LAYOUTS

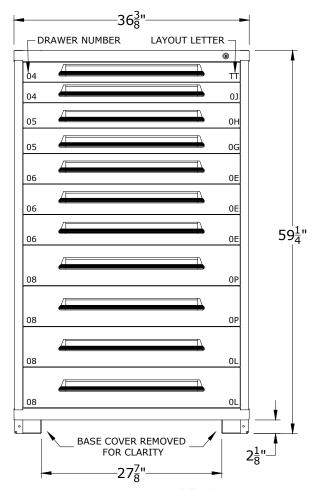
S683630000FIL = SINGLE DRAWER ACCESS / LAYOUTS FACTORY INSTALLED


M683630000F0L = MULTIPLE DRAWER ACCESS / NO LAYOUTS

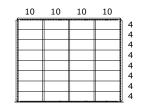
M683630000FIL = MULTIPLE DRAWER ACCESS / LAYOUTS FACTORY INSTALLED

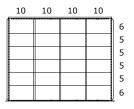
N683630000FON = NO LOCKING SYSTEM / NO LAYOUTS

N683630000FIN = NO LOCKING SYSTEM / LAYOUTS FACTORY INSTALLED









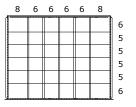
DRAWER LAYOUT "TT"

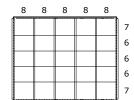
48 COMPARTMENTS




DRAWER LAYOUT "0E"

RTMENTS 24 COMPARTMENTS







DRAWER LAYOUT "0H"

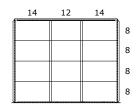
36 COMPARTMENTS

DRAWER LAYOUT "0G"

25 COMPARTMENTS

DRAWER LAYOUT "0P"

16 COMPARTMENTS



DRAWER LAYOUT "0L"

12 COMPARTMENTS

LYON

P.O. Box 671 AURORA, IL 60507-0671 PHONE: 800-323-0082 www.lyonworkspace.com

DWV

NOTICE: THIS DOCUMENT IS CONFIDENTIAL AND PROPRIETARY. NO PART OF THIS DOCUMENT MAY BE DISCLOSED TO A THIRD PARTY WITHOUT THE PRIOR WRITTEN CONSENT OF LYON LLC

DATE DRAWN BY 07-13-17 JR

DESCRIPTION

PRE-ENGINEERED CABINET EYE LEVEL - MEDIUM

(11) DRAWERS (269) COMPARTMENTS

SHEET	DRAWING NUMBER	REV
	683630000F	1

CABINET DEPTH @ 28-1/4" w/ FULL EXTENSION, 450Lb. CAPACITY DRAWERS EACH @ 31-1/2"W x 25-1/8"D USABLE

*OTHER LOCK OPTIONS AVAILABLE, CONTACT FOR DETAILS

ſ	DRAWER NUMBER	04	05	06	07	08	09	10	11	12	13	14	15	16	17	18
	USABLE HEIGHT	2 ½"	3"	3 7/8 "	4 ½"	5 ³ / ₈ "	6 ½"	7"	7 ³ / ₄ "	8 ½"	9 <u>3</u> "	10 ½"	10 7/8"	$11\frac{3}{4}$ "	12 ½"	13 ½"