PART NUMBER OPTIONS;

COMPARTMENT SIZE	3	4	5	6	7	8	9	10	11	12	13	14	15	16
DIMENSION (CLEAR)	1 7 "	2 11 "	3 ½"	4 ½"	5 ½"	5 ⁷ 8"	6 11/16"	7 ½"	8 ½"	9 ½"	9 7 "	10 11/16"	$11\frac{1}{2}$ "	12 ½"

S683030000D0L = SINGLE DRAWER ACCESS / NO LAYOUTS

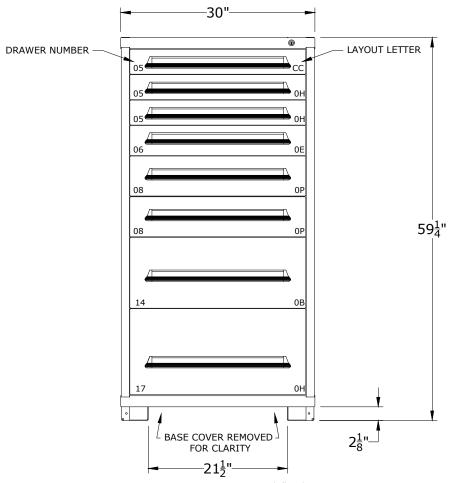
S683030000DIL = SINGLE DRAWER ACCESS / LAYOUTS FACTORY INSTALLED

M68303000DDL = MULTIPLE DRAWER ACCESS / NO LAYOUTS

M683030000DIL = MULTIPLE DRAWER ACCESS / LAYOUTS FACTORY INSTALLED

N68303000DON = NO LOCKING SYSTEM / NO LAYOUTS

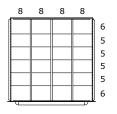
N68303000DIN = NO LOCKING SYSTEM / LAYOUTS FACTORY INSTALLED

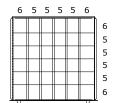


CABINET DEPTH @ 28-1/4" w/ FULL EXTENSION, 450Lb. CAPACITY DRAWERS EACH @ 25-1/8"W x 25-1/8"D USABLE

*OTHER LOCK OPTIONS AVAILABLE, CONTACT FOR DETAILS

													•			
DRAWER NU	JMBER	04	05	06	07	08	09	10	11	12	13	14	15	16	17	18
USABLE HE	IGHT	2 ½"	3"	3 7/8 "	4 ½"	5 ³ / ₈ "	6 ½"	7"	7 ³ / ₄ "	8 ½"	9 3 "	10 ½"	10 7/8"	$11\frac{3}{4}$ "	12 ½"	13 ½"



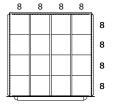



DRAWER LAYOUT "0E"

24 COMPARTMENTS

DRAWER LAYOUT "0H"

36 COMPARTMENTS



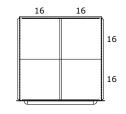


DRAWER LAYOUT "0P"

16 COMPARTMENTS

DRAWER LAYOUT "CC"

16 PLASTIC BINS



DRAWER LAYOUT "0B"

4 COMPARTMENTS



P.O. Box 671 AURORA, IL 60507-0671 PHONE: 800-323-0082

NOTICE: THIS DOCUMENT IS CONFIDENTIAL AND PROPRIETARY NO PART OF THIS DOCUMENT MAY BE DISCLOSED TO A THIRD PARTY WITHOUT
THE PRIOR WRITTEN CONSENT OF LYON LLC

DRAWN BY 07/06/17 JR

DWV

DESCRIPTION

PRE-ENGINEERED CABINET EYE LEVEL - STANDARD

(8) DRAWERS (184) COMPARTMENTS

SHEET DRAWING NUMBER REV 683030000D