COMPARTMENT SIZE 3 6 7 9 10 11 12 13 14 15 16 $2\frac{11}{16}$ " $5\frac{1}{16}$ " $9\frac{1}{16}$ " 3 ½" $4\frac{1}{4}$ " $6\frac{11}{16}$ " 7 ½" 8 ½" $10\frac{11}{16}$ " $12\frac{1}{4}$ " $11\frac{1}{2}$ " DIMENSION (CLEAR)

PART NUMBER OPTIONS;

S68303010170L = SINGLE DRAWER ACCESS / NO LAYOUTS

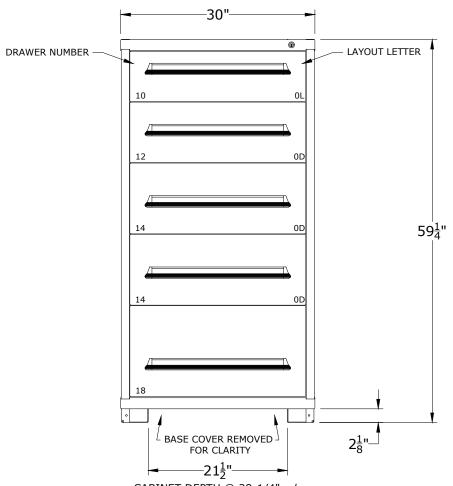
S6830301017IL = SINGLE DRAWER ACCESS / LAYOUTS FACTORY INSTALLED

M68303010170L = MULTIPLE DRAWER ACCESS / NO LAYOUTS

M6830301017IL = MULTIPLE DRAWER ACCESS / LAYOUTS FACTORY INSTALLED

N68303010170N = NO LOCKING SYSTEM / NO LAYOUTS

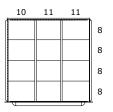
N6830301017IN = NO LOCKING SYSTEM / LAYOUTS FACTORY INSTALLED



CABINET DEPTH @ 28-1/4" w/ FULL EXTENSION, 450Lb. CAPACITY DRAWERS EACH @ 25-1/8"W x 25-1/8"D USABLE

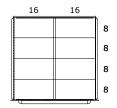
*OTHER LOCK OPTIONS AVAILABLE, CONTACT FOR DETAILS

DRAWER NUMBER	04	05	06	07	08	09	10	11	12	13	14	15	16	17	18
USABLE HEIGHT	2 ½"	3"	3 7/8 "	4 ½"	5 3 "	6 ½"	7"	7 3 "	8 ½"	9 3"	10 ½"	10 ⁷ / ₈ "	11 ³ / ₄ "	12 ½"	13 ½"



DRAWER LAYOUT "0L"

12 COMPARTMENTS



DRAWER LAYOUT "0D"

8 COMPARTMENTS



P.O. Box 671 AURORA, IL 60507-0671 PHONE: 800-323-0082 www.lyonworkspace.com

NOTICE: THIS DOCUMENT IS CONFIDENTIAL AND PROPRIETARY. NO PART OF THIS DOCUMENT MAY BE DISCLOSED TO A THIRD PARTY WITHOUT THE PRIOR WRITTEN CONSENT OF LYON LLC

 DATE
 DRAWN BY
 CHECKED B

 07-13-17
 JR
 DWV

DESCRIPTION

PRE-ENGINEERED CABINET EYE LEVEL - STANDARD (5) DRAWERS

(37) COMPARTMENTS

SHEET	DRAWING NUMBER	REV
	6830301017	1