PART NUMBER OPTIONS;

COMPARTMENT SIZE	3	4	5	6	7	8	9	10	11	12	13	14	15	16
DIMENSION (CLEAR)	1 ½"	2 11 16"	3 ½"	4 ½"	5 ½"	5 ⁷ / ₈ "	6 11/16"	7 ½"	8 ½"	9 <u>1</u> "	9 7 "	10 ½"	$11\frac{1}{2}$ "	12 ½"

S68303010260L = SINGLE DRAWER ACCESS / NO LAYOUTS

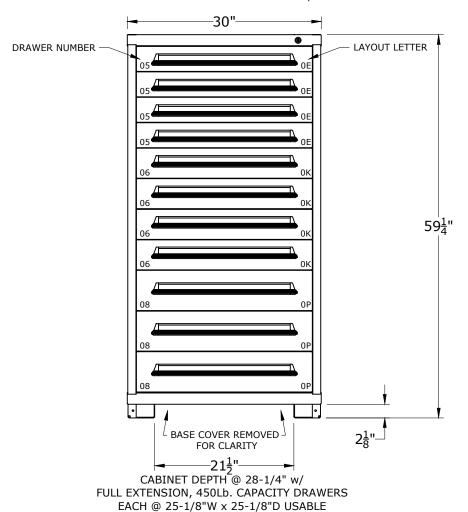
S6830301026IL = SINGLE DRAWER ACCESS / LAYOUTS FACTORY INSTALLED

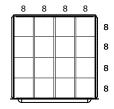
M68303010260L = MULTIPLE DRAWER ACCESS / NO LAYOUTS

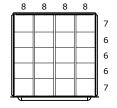
M6830301026IL = MULTIPLE DRAWER ACCESS / LAYOUTS FACTORY INSTALLED

N68303010260N = NO LOCKING SYSTEM / NO LAYOUTS

N6830301026IN = NO LOCKING SYSTEM / LAYOUTS FACTORY INSTALLED





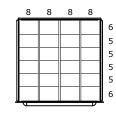


DRAWER LAYOUT "0P"

16 COMPARTMENTS

DRAWER LAYOUT "0K"

20 COMPARTMENTS



DRAWER LAYOUT "0E"

24 COMPARTMENTS



P.O. Box 671 AURORA, IL 60507-0671 PHONE: 800-323-0082 www.lyonworkspace.com

NOTICE: THIS DOCUMENT IS CONFIDENTIAL AND PROPRIETARY. NO PART OF THIS DOCUMENT MAY BE DISCLOSED TO A THIRD PARTY WITHOUT THE PRIOR WRITTEN CONSENT OF LYON LLC

DATE	DRAWN BY	CHECKED E
06-26-17	JR	DWV

DESCRIPTION

PRE-ENGINEERED CABINET EYE LEVEL - STANDARD

(11) DRAWERS

(224) COMPARTMENTS

SHEET	DRAWING NUMBER	REV
	6830301026	1

*OTHER LOCK OPTIONS AVAILABLE, CONTACT FOR DETAILS

DRAWER NUMBER	04	05	06	07	08	09	10	11	12	13	14	15	16	17	18
USABLE HEIGHT	2 ½"	3"	3 7 "	4 ½"	5 3 "	6 ½"	7"	7 3 "	8 ½"	9 <u>3</u> "	10 ½"	10 ⁷ / ₈ "	$11\frac{3}{4}$ "	12 ½"	13 ½"