PART NUMBER OPTIONS:

COMPARTMENT SIZE	3	4	5	6	7	8	9	10	11	12	13	14	15	16
DIMENSION (CLEAR)	1 7 "	2 11 16"	3 ½"	4 ½"	5 ½"	5 ⁷ / ₈ "	6 11/16"	7 ½"	8 ½"	9 <u>1</u> "	9 7 "	10 ½"	$11\frac{1}{2}$ "	12 ½"

S68303010320L = SINGLE DRAWER ACCESS / NO LAYOUTS

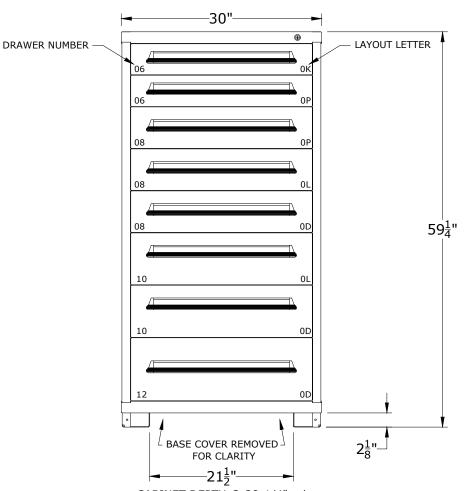
S6830301032IL = SINGLE DRAWER ACCESS / LAYOUTS FACTORY INSTALLED

M68303010320L = MULTIPLE DRAWER ACCESS / NO LAYOUTS

M6830301032IL = MULTIPLE DRAWER ACCESS / LAYOUTS FACTORY INSTALLED

N68303010320N = NO LOCKING SYSTEM / NO LAYOUTS

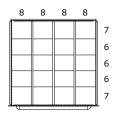
N6830301032IN = NO LOCKING SYSTEM / LAYOUTS FACTORY INSTALLED

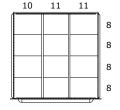




*OTHER LOCK OPTIONS AVAILABLE, CONTACT FOR DETAILS

DRAWER NUMBER	04	05	06	07	08	09	10	11	12	13	14	15	16	17	18
USABLE HEIGHT	2 ½"	3"	3 7/8 "	4 ½"	5 3 "	6 ½"	7"	7 3 "	8 ½"	9 ³ / ₈ "	10 ½"	10 ⁷ / ₈ "	$11\frac{3}{4}$ "	12 ½"	13 ½"



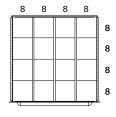


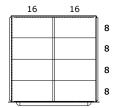
DRAWER LAYOUT "0K"

20 COMPARTMENTS

DRAWER LAYOUT "0L"

12 COMPARTMENTS





DRAWER LAYOUT "0P"

16 COMPARTMENTS

DRAWER LAYOUT "0D"

8 COMPARTMENTS



P.O. Box 671 AURORA, IL 60507-0671

NOTICE: THIS DOCUMENT IS CONFIDENTIAL AND PROPRIETARY. NO PART OF THIS DOCUMENT MAY BE DISCLOSED TO A THIRD PARTY WITHOUT THE PRIOR WRITTEN CONSENT OF LYON LLC

DRAWN BY CHECKED BY

06-29-17

DWV

DESCRIPTION

PRE-ENGINEERED CABINET EYE LEVEL - STANDARD (8) DRAWERS

(100) COMPARTMENTS

SHEET	DRAWING NUMBER	REV
1	6830301032	1