## PART NUMBER OPTIONS:

COMPARTMENT SIZE	3	4	5	6	7	8	9	10	11	12	13	14	15	16
DIMENSION (CLEAR)	1 7 "	2 <del>11</del> 16"	3 ½"	4 ½"	5 ½"	5 <sup>7</sup> / <sub>8</sub> "	6 11/16"	7 ½"	8 ½"	9 <u>1</u> "	9 <del>7</del> "	10 ½"	$11\frac{1}{2}$ "	12 ½"

**S68303010330L** = SINGLE DRAWER ACCESS / NO LAYOUTS

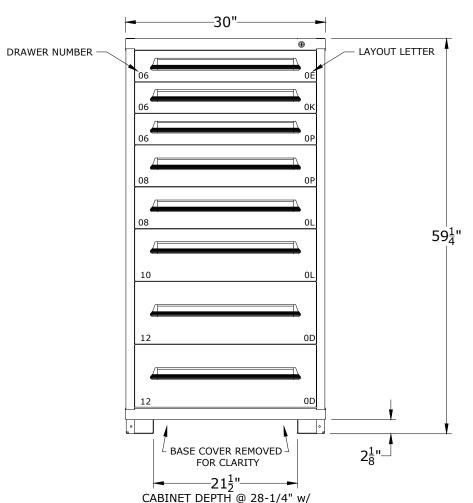
**S6830301033IL** = SINGLE DRAWER ACCESS / LAYOUTS FACTORY INSTALLED

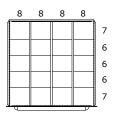
M68303010330L = MULTIPLE DRAWER ACCESS / NO LAYOUTS

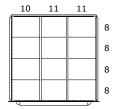
**M6830301033IL** = MULTIPLE DRAWER ACCESS / LAYOUTS FACTORY INSTALLED

N68303010330N = NO LOCKING SYSTEM / NO LAYOUTS

**N6830301033IN** = NO LOCKING SYSTEM / LAYOUTS FACTORY INSTALLED





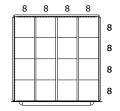


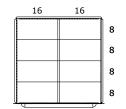
DRAWER LAYOUT "0K"

20 COMPARTMENTS

DRAWER LAYOUT "0L"

12 COMPARTMENTS



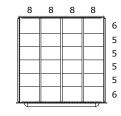


DRAWER LAYOUT "0P"

16 COMPARTMENTS

DRAWER LAYOUT "0D"

8 COMPARTMENTS



DRAWER LAYOUT "0E"
24 COMPARTMENTS



P.O. Box 671 AURORA, IL 60507-0671 PHONE: 800-323-0082

NOTICE: THIS DOCUMENT IS CONFIDENTIAL AND PROPRIETARY. NO PART OF THIS DOCUMENT MAY BE DISCLOSED TO A THIRD PARTY WITHOUT THE PRIOR WRITTEN CONSENT OF LYON LLC

06-29-17

JR CHECKED BY

DESCRIPTION

PRE-ENGINEERED CABINET EYE LEVEL - STANDARD

(8) DRAWERS

(116) COMPARTMENTS

SHEET	DRAWING NUMBER	REV
1	6830301033	1

FULL EXTENSION, 450Lb. CAPACITY DRAWERS EACH @ 25-1/8"W x 25-1/8"D USABLE

## \*OTHER LOCK OPTIONS AVAILABLE, CONTACT FOR DETAILS

DRAWER NUMBER	04	05	06	07	08	09	10	11	12	13	14	15	16	17	18
USABLE HEIGHT	2 ½"	3"	3 7/8 "	4 ½"	5 <del>3</del> "	6 ½"	7"	7 <del>3</del> "	8 ½"	9 <u>3</u> "	10 ½"	10 <sup>7</sup> / <sub>8</sub> "	$11\frac{3}{4}$ "	12 ½"	13 ½"