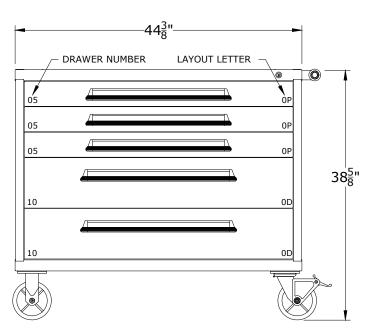
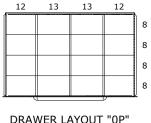
COMPARTMENT SIZE	3	4	5	6	7	8	9	10	11	12	13	14	15	16	17	18	20
DIMENSION (CLEAR)	1 78"	2 <del>11</del> 1	3 ½"	4 ½"	5 ½"	5 <sup>7</sup> / <sub>8</sub> "	6 ½"	7 ½"	8 ½"	9 <u>1</u> "	9 <del>7</del> "	10 ½"	11 ½"	12 ½"	13 ½"	13 <sup>7</sup> / <sub>8</sub> "	15 ½ "

## PART NUMBER OPTIONS;

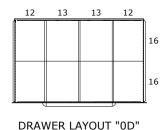
**S35453010230L** = SINGLE DRAWER ACCESS / NO LAYOUTS **S3545301023IL** = SINGLE DRAWER ACCESS / LAYOUTS FACTORY INSTALLED



CABINET DEPTH @ 28-1/4" w/ FULL EXTENSION, 450Lb. CAPACITY DRAWERS EACH @ 39-1/2"W x 25-1/8"D USABLE







8 COMPARTMENTS



P.O. Box 671 AURORA, IL 60507-0671 PHONE: 800-323-0082 www.lyonworkspace.com

NOTICE: THIS DOCUMENT IS CONFIDENTIAL AND PROPRIETARY. NO PART OF THIS DOCUMENT MAY BE DISCLOSED TO A THIRD PARTY WITHOUT THE PRIOR WRITTEN CONSENT OF LYON LLC

BE DISCLOSED TO A THIRD PARTY WITHOUT THE PRIOR WRITTEN CONSENT OF LYON LLC

DATE DRAWN BY CHECKED B

08/03/17 JR DWV

DESCRIPTION

PRE-ENGINEERED MOBILE CABINET BENCH - EXTRA

(5) DRAWERS (64) COMPARTMENTS

SHEET DRAWING NUMBER REV
3545301023 1

## \*OTHER LOCK OPTIONS AVAILABLE, CONTACT FOR DETAILS

DRAWER NUMBER	04	05	06	07	08	09	10	11	12	13	14	15	16	17	18
USABLE HEIGHT	2 ½"	3"	3 7/8 "	4 ½"	5 <del>3</del> "	6 ½"	7"	7 <del>3</del> "	8 ½"	9 <u>3</u> "	10 ½"	10 7 8"	11 <sup>3</sup> / <sub>4</sub> "	12 ½"	13 ½"