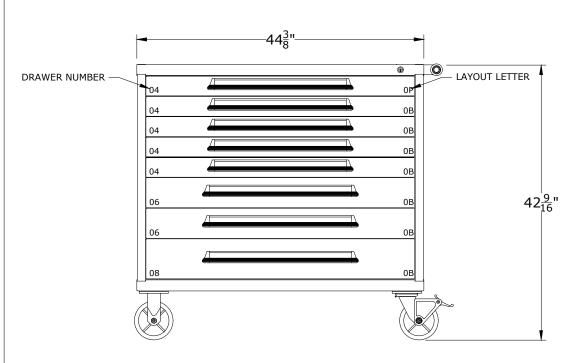
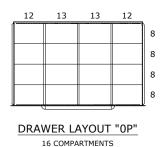
COMPARTMENT SIZE	3	4	5	6	7	8	9	10	11	12	13	14	15	16	17	18	20
DIMENSION (CLEAR)	1 78"	2 11 11	3 ½"	4 ½"	5 ½"	5 ⁷ / ₈ "	6 ½"	7 ½"	8 ½"	9 <u>1</u> "	9 7 "	10 ½"	11 ½"	12 ½"	13 ½"	13 ⁷ / ₈ "	15 ½ "

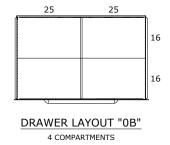
PART NUMBER OPTIONS;

\$40453010200 = SINGLE DRAWER ACCESS / NO LAYOUTS

S4045301020I = SINGLE DRAWER ACCESS / LAYOUTS FACTORY INSTALLED







CABINET DEPTH @ 28-1/4" w/ FULL EXTENSION, 450Lb. CAPACITY DRAWERS EACH @ 39-1/2"W x 25-1/8"D USABLE

*OTHER LOCK OPTIONS AVAILABLE, CONTACT FOR DETAILS

DRAWER NUMBER	04	05	06	07	08	09	10	11	12	13	14	15	16	17	18
USABLE HEIGHT	2 ½"	3"	3 7/8 "	4 ½"	5 3 "	6 ½"	7"	7 3 "	8 ½"	9 3 "	10 ½"	10 ½"	$11\frac{3}{4}$ "	12 ½"	13 ½"



P.O. Box 671 AURORA, IL 60507-0671 PHONE: 800-323-0082 www.lyonworkspace.com

NOTICE: THIS DOCUMENT IS CONFIDENTIAL AND PROPRIETARY. NO PART OF THIS DOCUMENT MAY BE DISCLOSED TO A THIRD PARTY WITHOUT THE PRIOR WRITTEN CONSENT OF LYON LLC

 DATE
 DRAWN BY
 CHECKED BY

 07/19/17
 JR
 DWV

DESCRIPTION

PRE-ENGINEERED MOBILE CABINET MID RANGE - EXTRA

(8) DRAWERS (44) COMPARTMENTS